COMPACT LINE ABSOLUTE SINPLICITY

Ph. Aquatherm GmbH

WELDING TECHNOLOGY





WHEN SPACE IS MISSING

Compact line, minimalist two-clamp welding machines for welding PE and PP plastic pipes on the ground, suspended or in all those situations with limited spaces. This is why they are created light and designed with ease of use.

Versatile models, designed to become even "smaller" thanks to the machine body that can be easily detached from the frame.

Attention to detail, tested quality and reliability are the basis of the Compact line. Surprising welders, capable of adding another jaw (accessory on request) and finding themselves with extraordinary operational modularity.

The working range of the Compact line is from a diameter of 40 mm up to a size of 630 mm.


LIGHTWEIGHT

HANDY

MODULAR

IDEAL For tight Spaces

> FOR PRE-INSULATED PIPE MODEL COMPACT 355



INTEGRATED

COMPACT 160

The Compact 160 machine body can use the following elements of the BASIC 160:

- Hydraulic control unit
- Facer
- Heating Plate
- Stand
- facer / heating plate
- Inserts

COMPACT 250

The Compact 250 machine body can use the following elements of the BASIC 250:

- Hydraulic control unit
- Facer
- Heating Plate
- Stand
- facer / heating plate
- Inserts

COMPACT 355

The Compact 355 machine body can use the following elements of the BASIC 355:

The Compact concept was created technologically integrated with the Ritmo butt welding machine product line. This means added value for the customer.

To work on construction sites, Compact can take advantage of many Ritmo hardware components already in the customer's possession; a necessary

- Hydraulic control unit
- Facer

requirement is the correspondence of the working field.

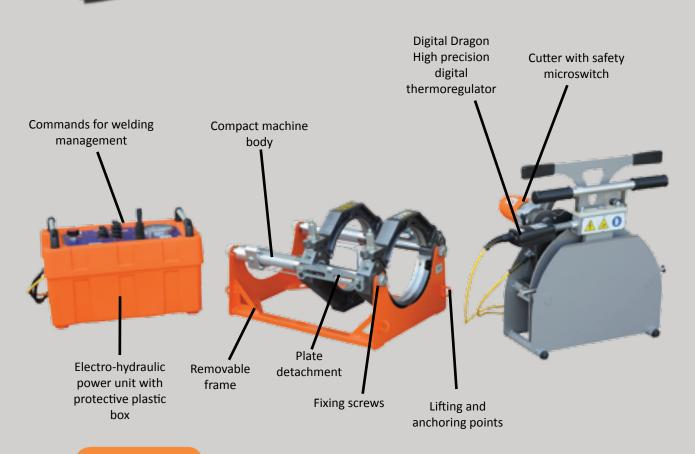
- Heating Plate
- Stand
- facer / heating plate
- Inserts

COMPACT 630

The Compact 630 machine body can use the following elements of the DELTA 630:

- Hydraulic control unit
- Facer
- Heating Plate
- Stand
- facer / heating plate
- Inserts





Compact 250

It only takes a few moments to have:

- lightness
- less clutter

Unhooking the machine body from the frame has never been easier! The operation is done manually and without the use of keys or accessories in the Compact 160 and Compact 250 models.



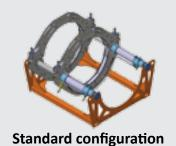
TRANSFORM ME HOWEVER YOU WANT


Compact 250




COMPACT MODULARITY: ADDED VALUE

With the use of the third jaw (accessory on request) new potential opens up on your construction site.









Other configurations

Examples of welding modularity. Third jaw is an accessory on request for the models: Compact 160 Compact 250 Compact 630

www.ritmo.it





small, MEDIUM LA RGE

From diameter 40 mm to 630 mm. There are many combinations where the modularity of the Compact system is used.

Compact 630 can be accessorized on request with slim reductions, while Compact 355 can be supplied with IPS $4" \div 14"$ inch inserts



SENSE OF SECURITY WITH ALL MATERIALS

NEVER BACK DOWN

Simplicity does not mean giving up quality welding.

The construction care and the materials used in the compact line are a guarantee of reliability over time. Welding HDPE or PP pipe will never be a problem for you. Align the pipe, Ritmo will take care of the quality of the weld! Welders compliant with iso 12176-1: 2017.

Compact 250

Compact 160



COMPACT 355 WITH PRE-INSULATED PIPE

COMPACT 355 is a welding machine with external cylinders which is also suitable for welding pre-insulated pipes between diameters 125 and 355 mm.

The machine body in this welding machine cannot be removed from the frame and it is not possible to add the third jaw.



TECHNICAL FEATURES

	COMPACT 160	COMPACT 250	COMPACT 355	COMPACT 630
Working Range*	40 ÷ 160 mm	75 ÷ 250 mm	125 ÷ 355 mm 4" ÷14" IPS	280 ÷ 630 mm
Materials	HDPE - PP Other thermoplastic materials	HDPE - PP Other thermoplastic materials	HDPE - PP Other thermoplastic materials	HDPE - PP Other thermoplastic materials
Pre-insulated pipe	-	-	V	-
Working ambient tem- perature	-10° ÷ 40° C (14° ÷ 104° F)	-10° ÷ 40° C (14° ÷ 104° F)	-10° ÷ 40° C (14° ÷ 104° F)	-10° ÷ 40° C (14° ÷ 104° F)
Power requirements (Vac)	230 V Single phase	230 V Single phase	110 V Single phase or 230 V Single phase	230 V Three phase or 400 V Three phase
Frequency	50/60 Hz	50/60 Hz	50/60 Hz	50/60 Hz
Max absorption	2220 W	3420 W	4900 W - 110 V 5300 W - 230 V	12350 W
Machine dimension with chassis	404 x 495 x 294 mm 15.9" x 19,5" x 11,5"	548 x 675 x 385 mm 21.5" x 26.5" x 15.1"	787 x 336 x 560 mm	1120 x 1088 x 852 mm 44.1" x 42.8" x 33.5"
Machine dimension without chassis	404 x 443 x 284 mm 15.9″ x 17.4″ x 11.1″	548 x 609 x 360 mm 21.5" x 24" x 14.1"	-	1120 x 1000 x 794 mm 44.1" x 39.3" x 31.2"
Machine weight with chassis	22 Kg (48,5 lb)	37 Kg (81.5 lb)	55 Kg (121.2 lb)	200 Kg (441 lb)
Machine weight without chassis	18 Kg (39.6 lb)	29 Kg (63.9 lb)	-	154 Kg (339,5 lb)

RITMO S.P.A

Via A Volta, 35/37 - Bresseo di Teolo (Padova) Italy Ph. +39 049 9901888 Fax +39 049 9901993 - info@ritmo.it - www.ritmo.it